

Customer: CODICO

Type: 118-2A Series Relay

Revised:

Issued: 2023.06.27



■ Features

- High temperature resistance relay for charging application.
- □ Contact rating 50A 277VAC at 85°C ambient temperature.
- $\hfill\Box$ RoHS Compliant.

c**Mu** @

■ Type List

Terminal	Contact	Insulation System	Designation (provided with)
style	form		Flux tight
PCB terminal	2A (DPNO)	F	118-2AH-F-C E05

■ Ordering Information

118	- 2A H - F - C	E05	
1	2 3 4 5	6	7
1. 118	Basic series designation	5. C	Flux tight
2. 2A	Double pole normally open (DPNO)	6. E05	Special feature code
3. H	Contact material Ag alloy	7. 🔲	Coil voltage (please refer to the coil rating data for the availability)
4. F	Class F		con raining data for the availability)

■ Contact Rating

Rated load	Making 16A, Carrying 50A, Breaking 16A / 240VAC, On 1s/ Off 9s, at 85°C, 50K ops. (1)	
(Resistive)	Making 0A, Carrying 50A, Breaking 0A / 240VAC, On 1s/ Off 9s, at 85°C, 100K ops.	
Rated load (Capacitive)	Inrush 230A 100us, Carrying 50A , Breaking 0A / 240VAC, On 1s/ Off 9s, 2,000 ops. (2)	
Max. switching load	500A 240VAC, 3 ops. (2)	
Max. carrying current	50A	
Max. voltage	277VAC	

Notes: (1) According to IEC 61851.

(2) According to IEC 62955.

■ Coil Rating (DC)

Rated voltage (V)	Rated current ±10 % at 23°C (mA)	Coil resistance ±10 % at 23°C (Ω)	Pick up voltage (Max.) at 23°C ⁽¹⁾	Drop out voltage (Min.) at 23°C	Continuous voltage at 85°C (2)	Power consumption at rated / holding voltage
12	333	36	85%	5%	45~50% of rated voltage	approx. 4W /

Notes: (1) To energize relay properly apply 100%~120% nominal coil voltage for 200ms.

(2) Coil holding voltage is 45~50% of nominal voltage after applying nominal voltage for 200ms.



Customer : CODICO

Type: 118-2A Series Relay

Revised:

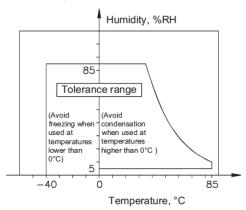
Issued: 2023.06.27

■ Specification

Contact material	Ag alloy		
Contact resistance (1)	100 mΩ Max. (at 1A/6VDC by 4-wire resistance measurement)		
Contact resistance V	8 mΩ Max. (By voltage drop 20A)		
Operate time (1)	20ms Max.		
Release time (1)	10ms Max.		
Vibration resistance	Operating extremes	10~55Hz, 1.5mm	
Vibration resistance	Damage limits	10~55Hz, 1.5mm	
Shock resistance	Operating extremes	10G	
SHOCK resistance	Damage limits	100G	
Short circuit (9)	I _p = 3kA and I ² t=11.5kA ² s at In≦40A according to IEC 62955.		
Life expectancy	Mechanical	300,000 ops. (frequency 3,600 ops./hr)	
Operating ambient temperature	-40	0∼+85°C (no freezing)	
Weight	Approx. 70 g		

Note: (1) Initial value. Operate and release time excluding contact bounce.

- (2) Unless otherwise specified, all tests are under room temperature and humidity.
- (3) Consider the heat of PCB is necessary, please check the actual condition of PCB.
- (4) Applying no diode to this relay. The life expectancy will be lower when a diode is used. To use a varistor (ZNR) could absorb the coil surge of relay that is recommended.
- (5) Do not use the relay exceeding the coil rating, contact rating and life expectancy, or this may cause the risk of overheating.
- (6) To assure optimum performance, avoid the relay from dropping, hitting, or other unnecessary shocks.
- (7) Please pay attention to the phenomenon of freezing in the low temperature environment below 0°C. Please evaluate the actual use of the environment.
- (8) Usage, transport and storage conditions
 - 1. Temperature: -40 ~ +85°C
 - 2. Humidity: 5 to 85% R.H.
 - 3. Pressure: 86 to 106 kPa
 - Furthermore, the humidity range varies with the temperature. So, use relays within the range indicated in the graph below.



- (9) For short circuit test, the test is with fuse.
- (10) Please contact Song Chuan for the detailed information.



Customer: CODICO

Type: 118-2A Series Relay

Revised:

Issued: 2023.06.27

■ Insulation Data

Insulation resistance (1)	100MΩ Min. (DC 500V)	
	Between coil and contact : AC 4000V, 50/60Hz 1 min.	
Dielectric strength (1)	Between open contacts : AC 2000V, 50/60Hz 1 min.	
	Between contact circuits : AC 2000V, 50/60Hz 1 min.	
Insulation of IEC 61810-1		
Clearance / greenage distances	Between coil and contact : Reinforce, \geq 8.4 mm / \geq 13.2 mm	
Clearance / creepage distances	Between open contacts : Basic, \geq 1.5 mm ⁽²⁾ / \geq 5.0 mm	
Rated voltage	250V	
Rated impulse withstand voltage	4000V	
Pollution degree	2	
Overvoltage category	Ш	

Note: (1) Initial value.

(2) Per IEC 62955, the verification of clearance with the impulse withstand voltage is applied for the shown reduced clearance.

■ Safety Approval

Certified	UL / CUL	TUV
File No.	E88991	R50436737

■ Safety Approval Rating (UL / CUL& TUV)

UL / CUL	TUV
16A 277VAC, Resistive, Carrying current 50A ⁽¹⁾	Making 16A, Carrying 51A, Breaking 16A 250VAC; T85 (1)

Note: (1) With 45~50% modulation of nominal coil voltage.



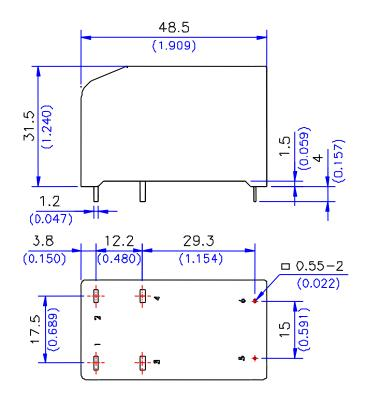
Customer: CODICO

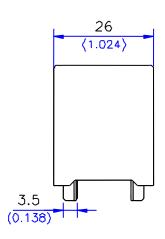
Type: 118-2A Series Relay

■ Outline Dimensions

Revised:

Issued: 2023.06.27

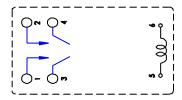




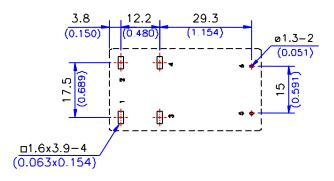
TOLERANCE:

LESS THAN: 1(0.039)±0.1(0.004)
5(0.197)±0.3(0.012)
20(0.787)±0.5(0.020)
MORE THAN:20(0.787)±1(0.039)

■ Wiring Diagram (Bottom view)



■ PC Board Layout (Bottom view)



TOLERANCE: ±0.1(0.004)